

## RESIDENTIAL VASTU PROJECT

#### SCIENTIFIC VASTU CONSULTANT - YUKTA DAWAR

E. Mail i.d.- jmk.yukta@ gmail.com

Vastu remedies for home With demolition and without demolition PHONE NO. 7982021619

NAME OF CLIENT: Baljit Pathak
ADDRESS: Dawrka Sec.-6 701 flat

AREA OF BUILDING: 1:2

SHAPE OF FLAT ON THE FLOOR: RECTANGULAR

SLOPE TOWARDS NORTH SIDE IS GOOD

**LOADINGS:** SOUTH IS MORE LOADED & IS GOOD.

**OPENINGS**: South & West is more open than East & North

MAIN ENTERANCE: Northeast North N8

ANGLE OF INCLINATION: 20 Deg tilt towards left

COLUMN BEAM STRUCTURE

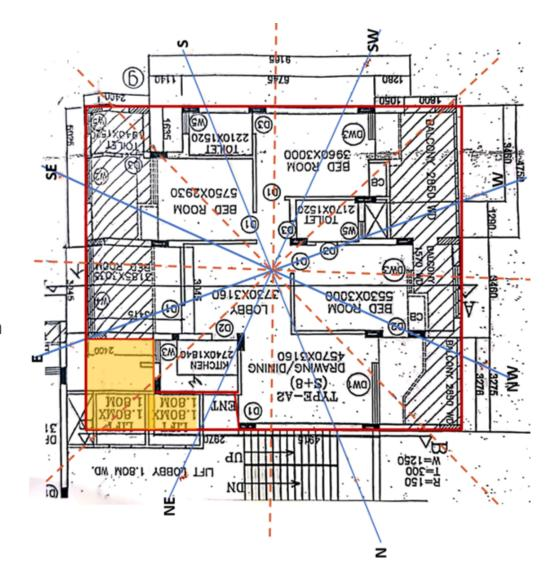
**VENTILATION**: GOOD

THERMAL & VISUAL COMFORT: GOOD

**EMF IS GOOD** 

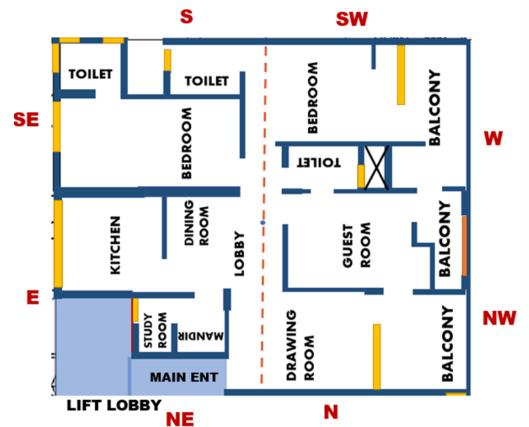
FLOW OF ENERGIES: GOOD AND POSITIVE

**EMVIRONMENT** 

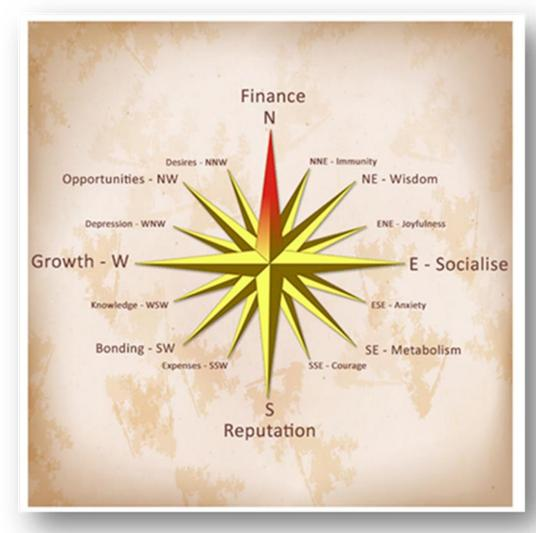


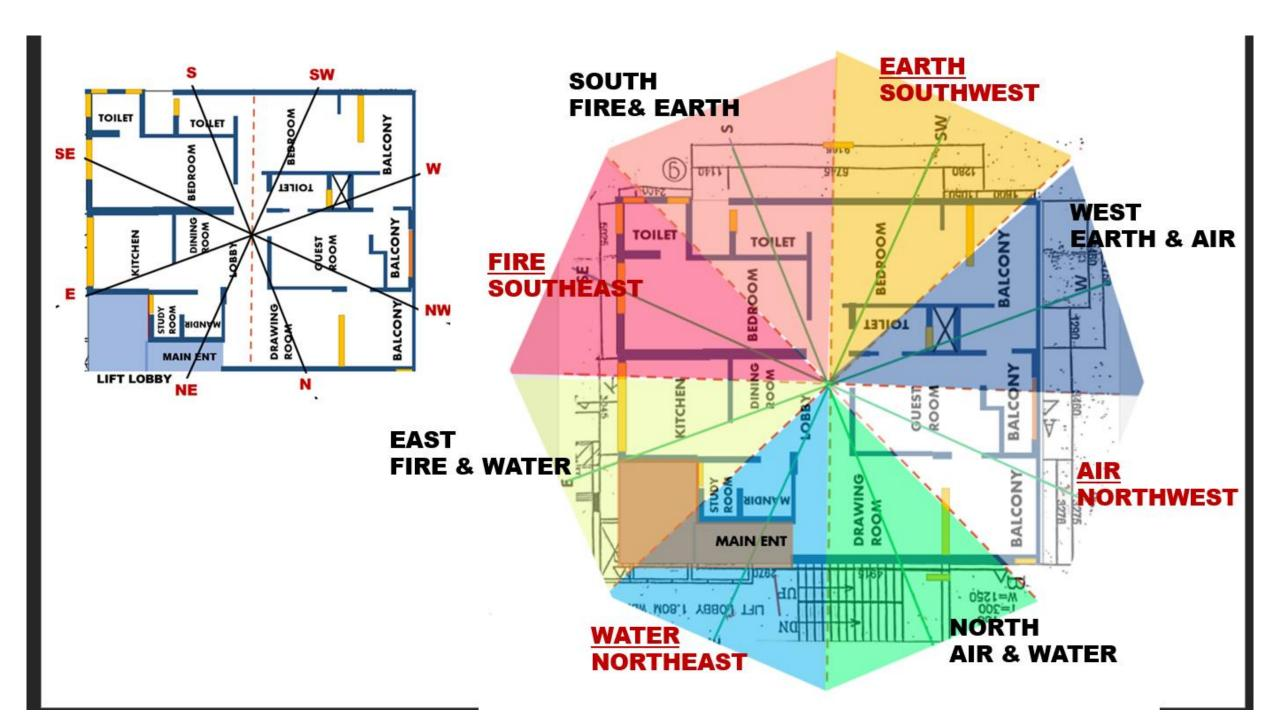
# Dwarka ① 202° S 210 210 240 S W 120 W 120

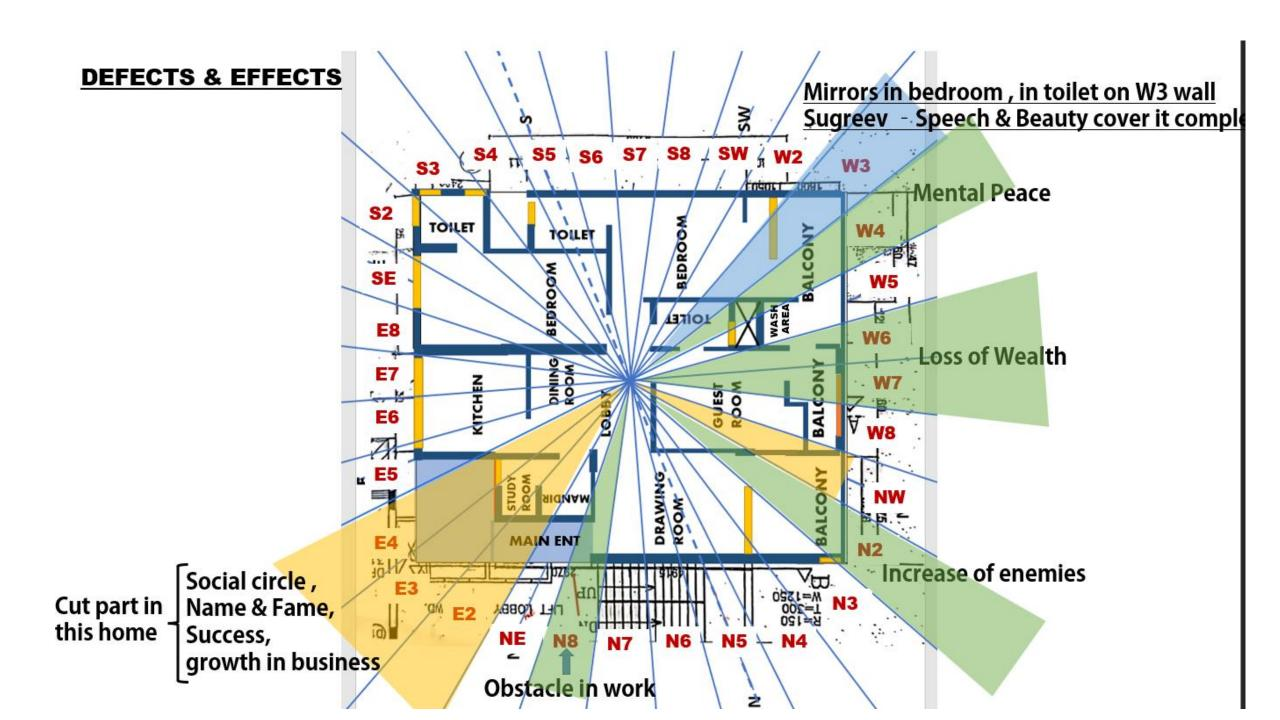




#### **ANGLE OF INCLINATION IS 20 DEGREE**







Main Enterance - N8
Balcony Doors - N2
-W6,W7
- W4

Balconies - NNW, W, SWW

<u>Windows</u> - Broader windows in SW, W direction

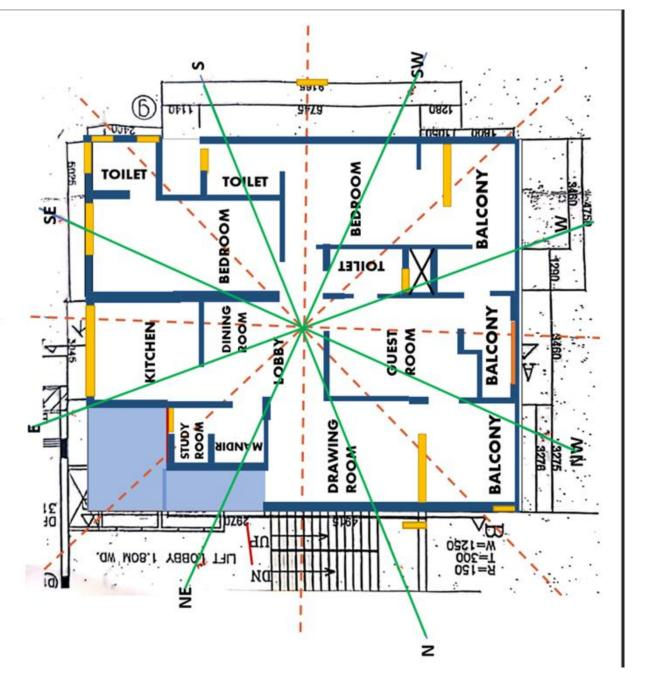
Mirrors - Most of the Mirrors are in South & West

direction, W3

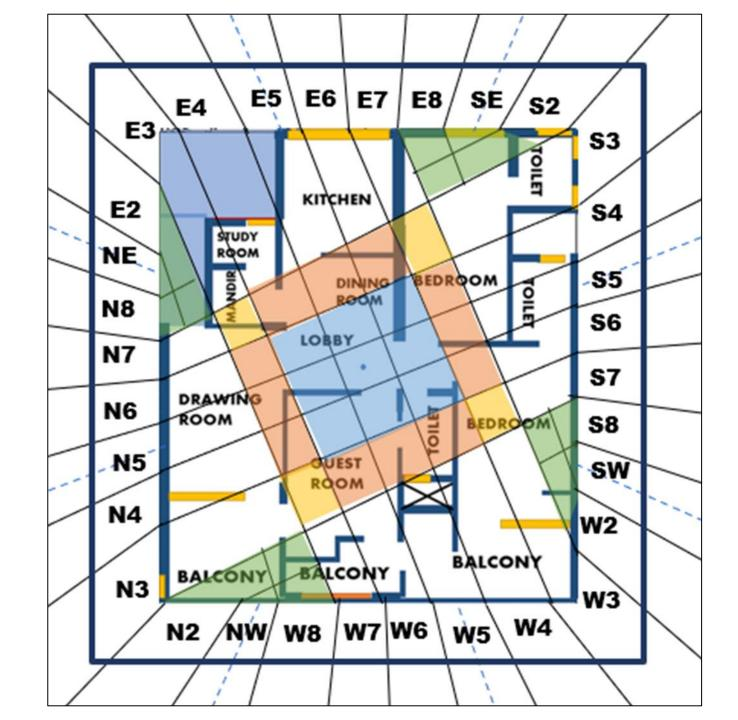
Cuts & Extension - NE, E

Washing Machine - W5





#### **32 DIETIES**



### RECTIFICATION OF MAIN ENTERANCE DEFECTS

**ELEMENT:** CUT IN NE AND EAST ZONE IN THIS PLACE WEAKENS THE WATER ELEMENTS.
DISTURBS THE MENTAL PEACE, FLOW OF MONEY.
RECTIFICATION: This Entrance is not an auspicious direction.

REMEDY: Is to make a threshold to cut the entrance for about 4 inches. First place a wire of BRONZE in this cut area and Above this place a Bronze log of size 4 to 5 inches broad from sides and 2 inches broad from above in such a way it touches the door from below.

